Gridding Answer Documents for STAAR Students Taking Above Grade-Level Assessments

For students in grades 3–8 who are taking an above grade-level STAAR assessment or STAAR EOC assessment, the campus coordinator will submit at least two answer documents: one for each on-grade level assessment administered and one answer document for the above grade-level/EOC assessment administered. For example, a grade 7 student who is receiving instruction in Algebra I will have three answer documents: grade 7 writing (early April), grade 7 reading (late April), and EOC Algebra I (May). The instructions below explain gridding for the answer documents.

Students in Grades 5–8 Who are Taking a STAAR EOC Assessment

Grade 7 Answer Document (April)

❶ Complete TEST TAKEN INFO field.

» Grid EOC/ABOVE GRADE for mathematics.
» Complete test form number in boxes for reading.
» Grid test form number for reading.

❷ Complete SCORE CODE for mathematics.

O = Student did not test on the answer document for the subject (EOC/above grade level).

Complete SCORE CODE for reading.

A = Absent.

O= Other, such as illness, testing irregularity.

* = Student did not test on the answer document for the subject (combination of STAAR and STAAR Modified).

S = Test to be scored.

Grade 7 Answer Document

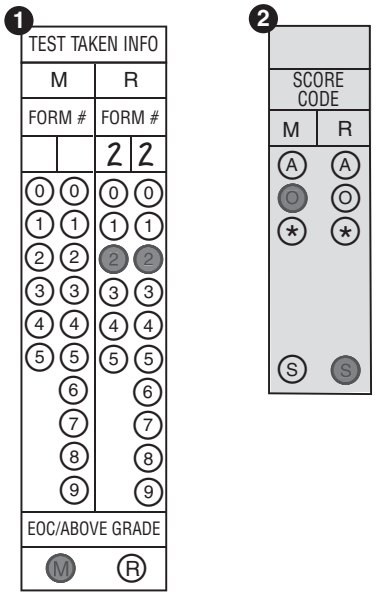

Algebra I Answer Document (May)

❶ Complete SEX CODE and ENROLLED GRADE fields.

❷ Complete TEST TAKEN INFO field.

» Complete test form number in boxes.
» Grid test form number.

❸ Complete SCORE CODE, ACCOMMODATIONS, and TEST DATE fields.

Algebra I EOC Answer Document

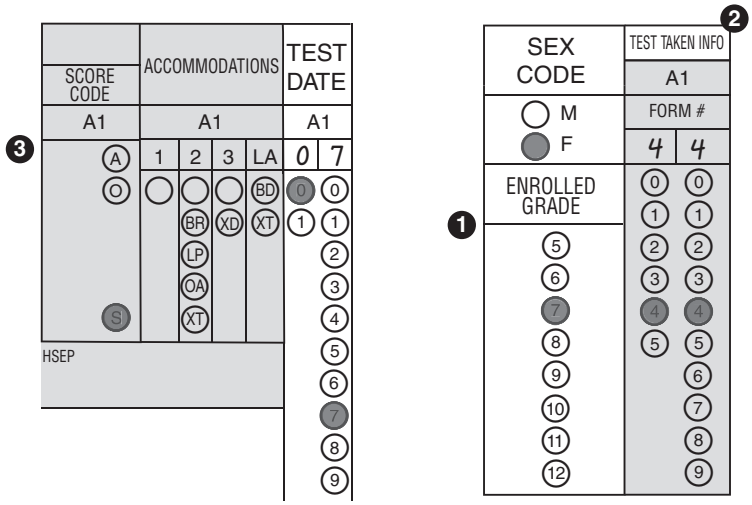

Students in Grades 3–8 Taking an Above Grade-Level STAAR Assessment

Students will be required to take the STAAR assessment for the subject in which they are receiving instruction if the content covers the entire curriculum for that subject. For example, a grade 3 student who is completing the grade 4 curriculum requirements in mathematics will take the STAAR grade 4 mathematics assessment. The student is required to take the grade 3 reading assessment. For students testing in a subject above grade level, submit one answer document for each grade level tested. The instructions below explain gridding for the two answer documents.

Grade 3 Answer Document

❶ Complete TEST TAKEN INFO field.

» Grid ABOVE GRADE for mathematics.
» Complete test form number in boxes for reading.
» Grid test form number for reading.

❷ Complete SCORE CODE for mathematics

O = Student did not test on the answer document for the subject (above grade level).

Complete SCORE CODE for reading.

A = Absent.
O = Other, such as illness, testing irregularity.
* = Student did not test on the answer document for the subject (combination of STAAR and STAAR Modified).
S = Test to be scored.

Grade 3 Answer Document

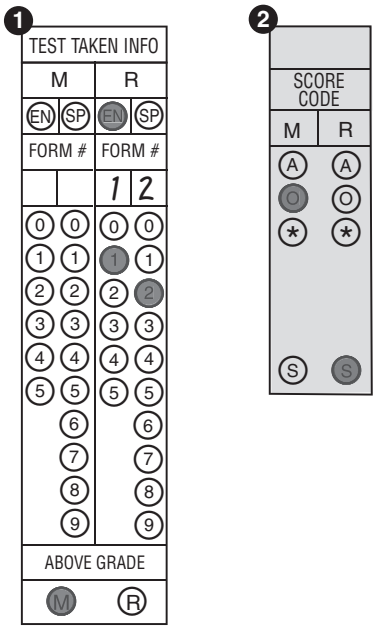

Grade 4 Answer Document

❶ Complete TEST TAKEN INFO field.

» Complete test form number in boxes.
» Grid test form number.

❷ Complete SCORE CODE for mathematics.

A = Absent.
O= Other, such as illness, testing irregularity.
S = Test to be scored.

Complete SCORE CODE for reading.

O = Student did not test on the answer document for the subject.
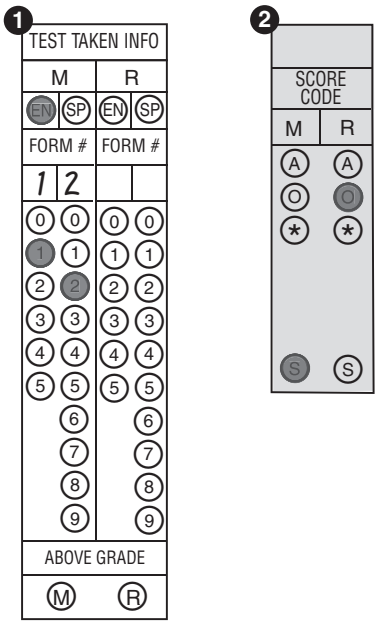
Grade 4 Answer Document